SAFETY

COMPONENTS







WARNING The system must not be operated without safety equipment properly mounted.



WARNING At installation, maintenance and service, make sure the motor is shut off.

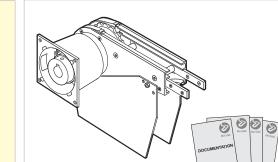


WARNING Pinch Point

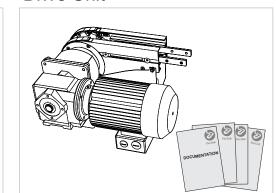
M5



CAUTION Due to heavy weight - 2 person lift, or mechanical lift equipment.

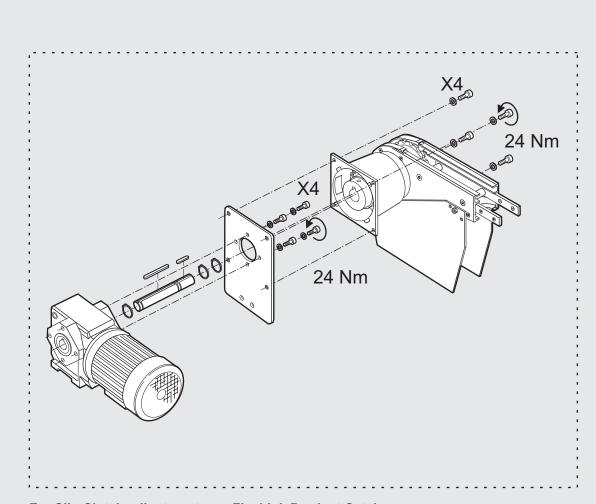


Drive Unit

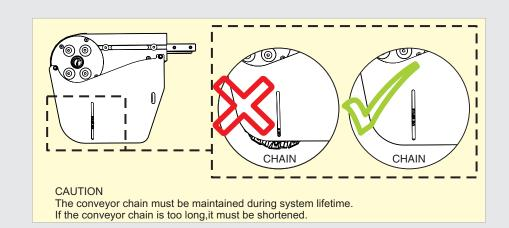


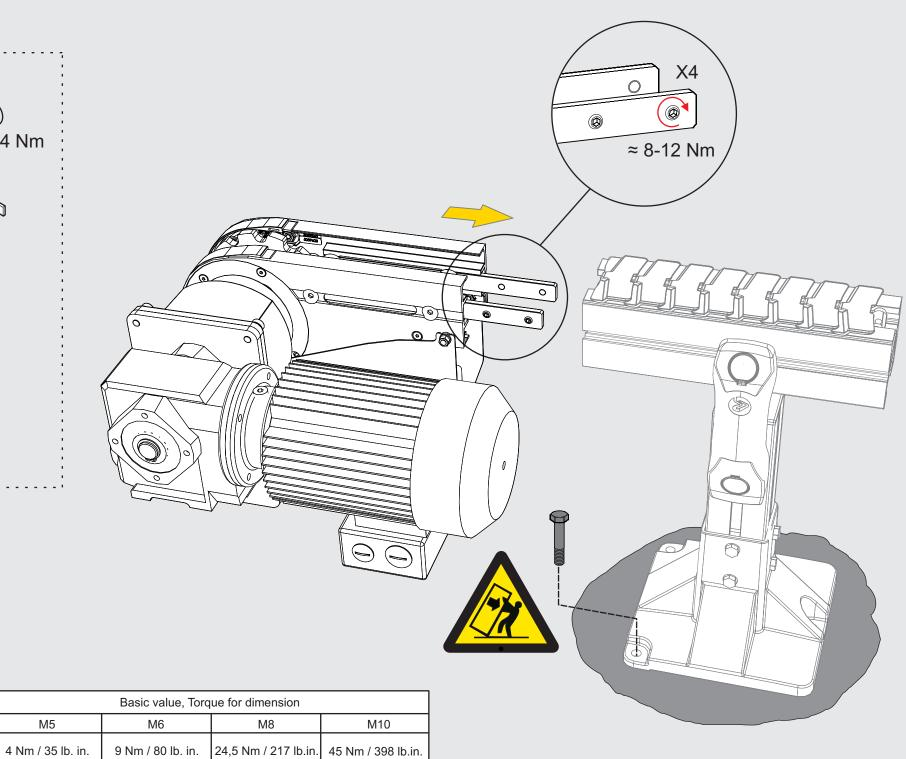


The illustration may not always correspond exactly to ordered component.



For Slip Clutch adjustment, see FlexLink Product Catalogue





EC Declaration of IncorporationPartly completed machinery





5112924

FlexLink Components AB SE-41550 Göteborg Sweden

We hereby declare that the following equipment is intended to be incorporated into a FlexLink conveyor system and thereby forming a machine. Operation is prohibited until it has been determined that the machine in which these products are incorporated, has been declared in conformity with the Machinery Directive 2006/42/EC, together with amendments which have entered into force as of the date of issue of this declaration, with particular reference to the essential health and safety requirements in connection with the design, construction and manufacture of the below specified equipment.

End Drive Unit, Direct Drive with Slip Clutch

Flexlink Components AB

Anders Jonsson Responsible Technical file

Svante Anderholm Chief Operating Officer

FlexLink Components AB

FlexLink Components AB

Telephone: +46-31-337 31 00 Fax: +46-31-337 22 33 www.flexlink.com SE-415 50 Göteborg Sweden

ASSEMBLY INSTRUCTION

End Drive UnitDirect Drive with Slip Clutch

