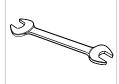
# PRE-REQUISITES

# Recommended tools







SAFETY

WARNING
The system must not be operated without safety equipment properly mounted.



WARNING At installation, maintenance and service, make sure the motor is shut off.



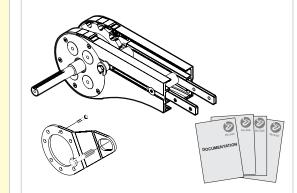
WARNING Pinch Point



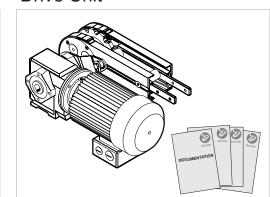
CAUTION
Due to heavy weight - 2
person lift, or mechanical
lift equipment.

# COMPONENTS

0-unit

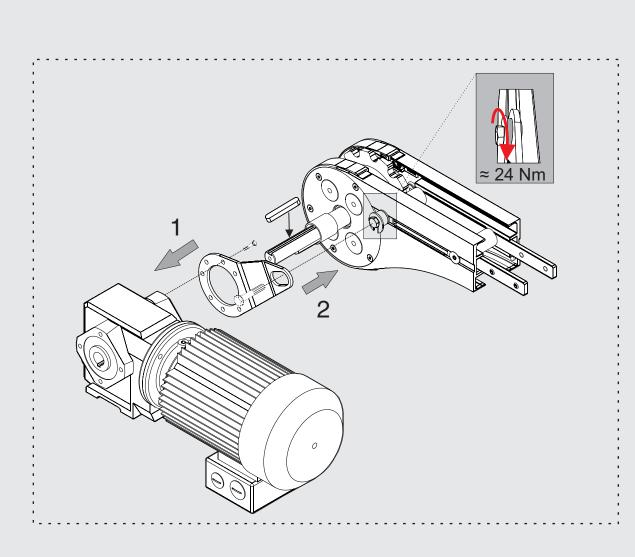


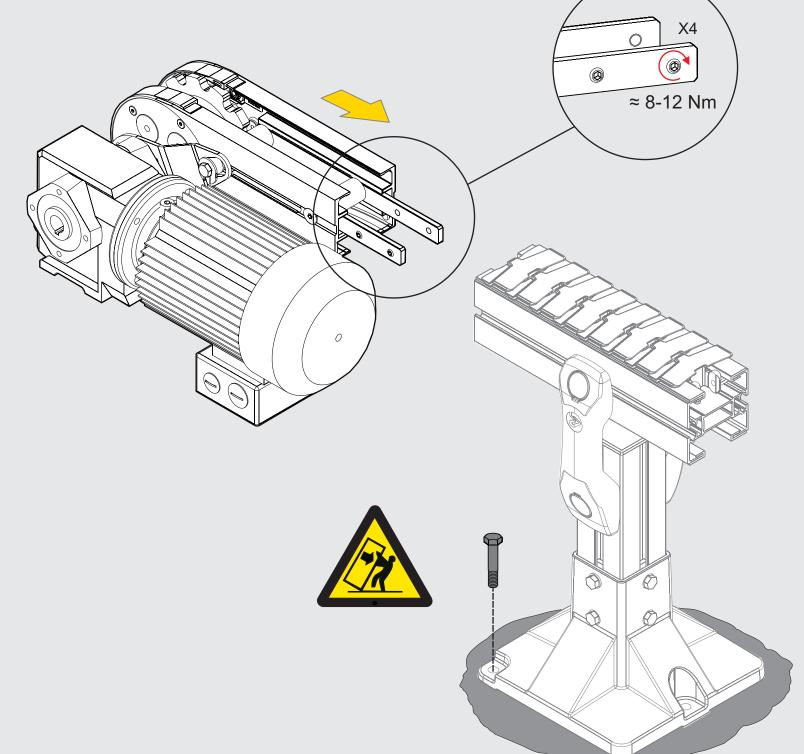
**Drive Unit** 





The illustration may not always correspond exactly to ordered component.





Basic value, Torque for dimension			
M5	M6	M8	M10
4 Nm / 35 lb. in.	9 Nm / 80 lb. in.	24,5 Nm / 217 lb.in.	45 Nm / 398 lb.in.

# **EC Declaration of Incorporation**Partly completed machinery





5112937

### FlexLink Components AB SE-41550 Göteborg Sweden

We hereby declare that the following equipment is intended to be incorporated into a FlexLink conveyor system and thereby forming a machine. Operation is prohibited until it has been determined that the machine in which these products are incorporated, has been declared in conformity with the Machinery Directive 2006/42/EC, together with amendments which have entered into force as of the date of issue of this declaration, with particular reference to the essential health and safety requirements in connection with the design, construction and manufacture of the below specified equipment.

Guided End Drive Unit, Direct Drive without Slip Clutch

FlexLink Components AB

Svante Anderholm Chief Operating Officer Flexlink Components AB

Anders Jonsson Responsible Technical file

FlexLink Components AB

Telephone: +46-31-337 31 00 SE-4 Fax: +46-31-337 22 33 www.flexlink.com

SE-415 50 Göteborg Sweden

# ASSEMBLY INSTRUCTION Guided End Drive Unit Direct Drive without Slip Clutch

