PRE-REQUISITES SAFETY

Recommended tools

COMPONENTS





WARNING The system must not be operated without safety equipment properly mounted.



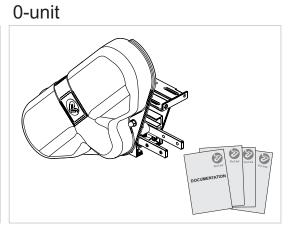
WARNING At installation, maintenance and service, make sure the motor is shut off.

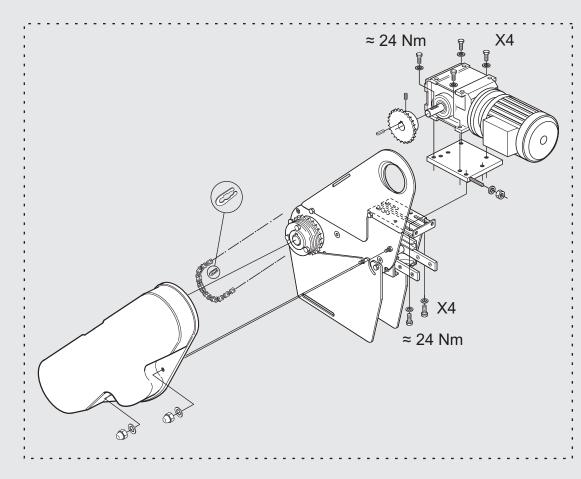


WARNING Pinch Point

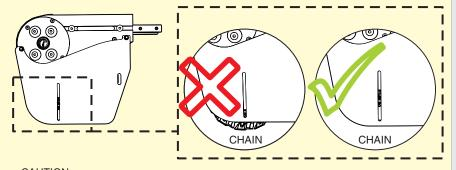


CAUTION Due to heavy weight - 2 person lift, or mechanical lift equipment.



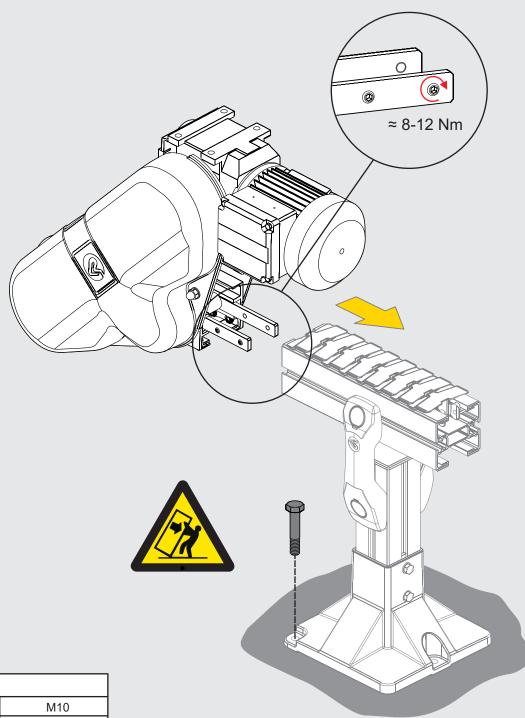


For Slip Clutch adjustment, see FlexLink Product Catalogue

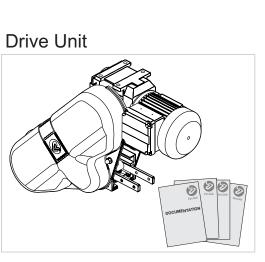


CAUTION The conveyor chain must be maintained during system lifetime. If the conveyor chain is too long, it must be shortened.

Basic value, Torque for dimension			
M5	M6	M8	M10
4 Nm / 35 lb. in.	9 Nm / 80 lb. in.	24,5 Nm / 217 lb.in.	45 Nm / 398 lb.in.









EC Declaration of Incorporation Partly completed machinery



FlexLink Components AB SE-41550 Göteborg Sweden

We hereby declare that the following equipment is intended to be incorporated into a FlexLink conveyor system and thereby forming a machine. Operation is prohibited until it has been determined that the machine in which these products are incorporated, has been declared in conformity with the Machinery Directive 2006/42/EC, together with amendments which have entered into force as of the date of issue of this declaration, with particular reference to the essential health and safety requirements in connection with the design, construction and manufacture of the below specified equipment.

End Drive Unit, Overhead Motor with Slip Clutch

ASSEMBLY INSTRUCTION

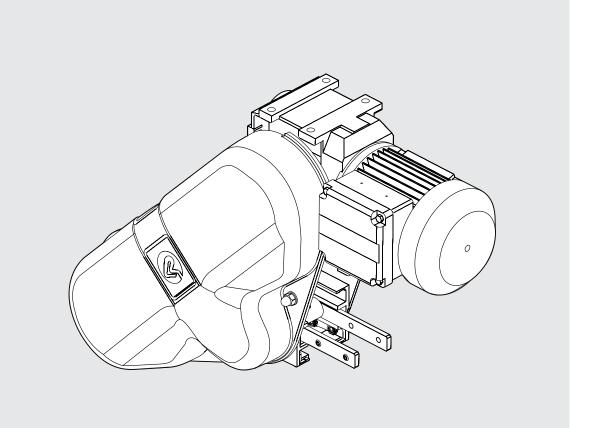
FlexLink Components AB

Svante Anderholm Chief Operating Officer

Flexlink Components AB

1201

Anders Jonsson Responsible Technical file



FlexLink Components AB

Telephone: +46-31-337 31 00 Fax: +46-31-337 22 33 www.flexlink.com

SE-415 50 Göteborg Sweden



5113306

End Drive Unit Overhead Motor with Slip Clutch